HANGMAN®

hangmanproducts.com (818) 610-0487 685 E. Cochran St. #180 A. Simi Valley CA 93065

FLOATING SHELVES & LEDGES

2020





TABLE OF CONTENTS

- 1. No Stud Floating Shelf™
- 3. No Stud Technology™
- 5. No Stud Floating Shelf Features & Installation
- 7. Standard & Reversible No Stud Floating Shelf
- 9. No Stud Floating Shelf Packaging
- 11. All Surface Floating Shelf™
- 13. All Surface Technology™
- 15. All Surface Floating Shelf Features & Installation
- 17. Standard & Reversible All Surface Floating Shelf
- 19. No Stud Photo Ledge
- 21. No Stud Photo Ledge Installation & Multi-Pack Systems

NO STUD FLOATING SHELF

HANGMAN°

The No Stud Floating Shelf [™] allows you to easily decorate your home with minimal wall damage and strong holding power! Built with our patented HANGMAN® No Stud Technology ™, this innovative shelf mounts flush to the wall using tiny nails and an aircraft grade aluminum bracket.

All hardware included, all you need is a hammer.



Features







Easy Installation



All You Need Is A Hammer



Heavy



Design

Holding Power



Bubble Level Included



Use in Drywall, Plaster, or Paneling



No Drills **Or Anchors**



Will Not Sag Or Droop



Stock Finishes



White

Black

Custom Finishes



White

Marble





Cherry





Driftwood

Pine

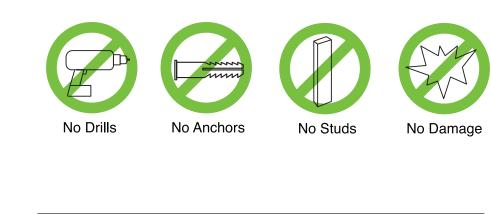
No Stud Technology™

HANGMAN'S Patented No Stud Technology™ always ensures easy stress-free installation while maintaining reliable holding power and minimal wall damage. Specifically designed to leave as little damage as possible, this patented system installs using only a hammer and tiny picture nails taking the stress and worry out of hanging heavy items. No studs, no anchors, no drills - just pick your spot and hang it.

No Stud

ensures level

leave minimal



Safety edge prevents items from rolling off.



Floating Shelf

Available Lengths

6"Holds 15 lbs.

12"

Holds 20 lbs.

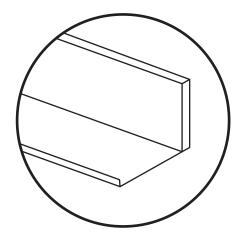
18"Holds 30 lbs.

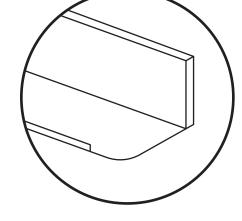
24"Holds 40 lbs.

36"Holds 50 lbs.

48" Holds 60 lbs.

Edge Styles





Square Edge

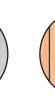
Radius Edge

Works In



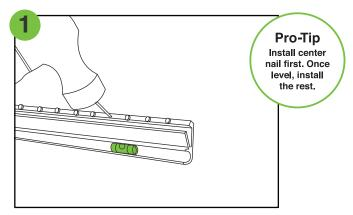


Plaster

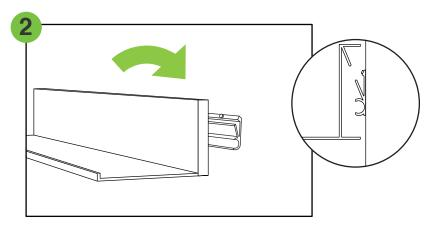


Paneling

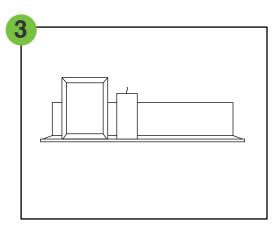
Installation



Slide level in track. Install center nail in wall bracket. Adjust until level, then install remaining nails.



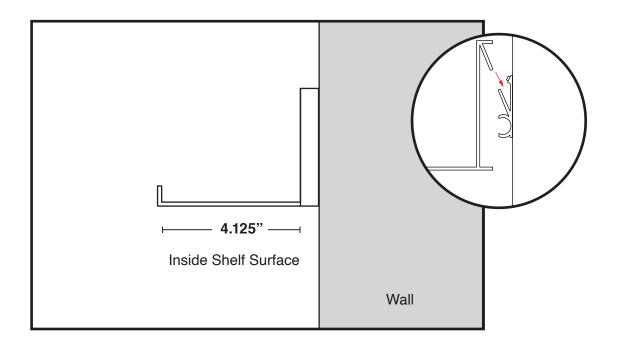
Engage the No Stud Floating Shelf with the No Stud wall bracket.



Decorate and repeat!

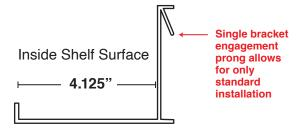
Standard No Stud Floating Shelf

This smaller shelf allows for only standard installation.



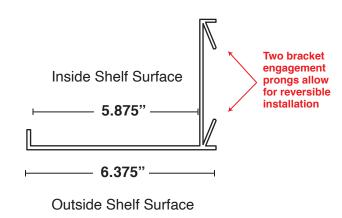
Standard No Stud Floating Shelf

- Smaller inside shelf surface
- Not Reversible



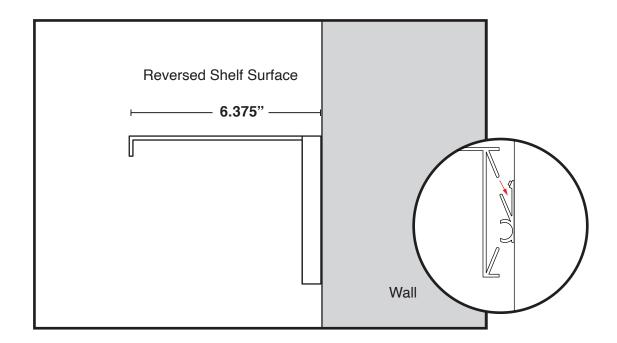
Reversible No Stud Floating Shelf

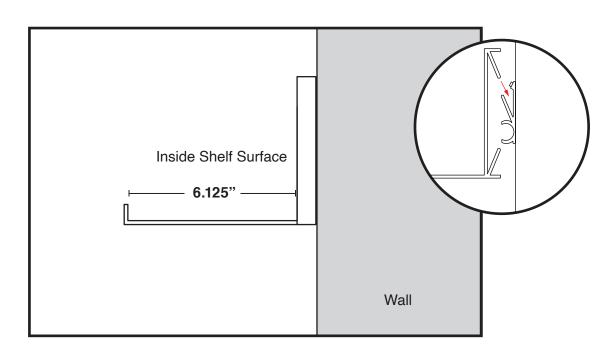
- Larger inside and outside shelf surface
- Reversible installation



Reversible No Stud Floating Shelf

This larger shelf allows for reversible installation. Simply flip over the shelf and hang it for a different look.





Retail Packaging









Perfect for any room



Offices



Bathrooms



Kitchens



Living Rooms

ALL SURFACE FLOATING

HANGMAN°

The All Suface Floating Shelf™ allows you to easily install a floating shelf on any wall surface. Utilizing HANGMAN'S patented Professional French Cleat and Wall-Dog™ anchorless screws, this floating shelf installs effortlessly using only a screwdriver for drywall, plaster, and wood or a 3/16" pilot hole for concrete or brick surfaces.



Features







Easy Installation



Heavy **Holding Power**



Patented Design



Bubble Level Included



Installs In All Surfaces



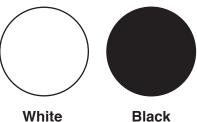
Includes Wall-Dog™ **Anchorless Screws**



Will Not Sag Or Droop



Stock Finishes



Black

Custom Finishes











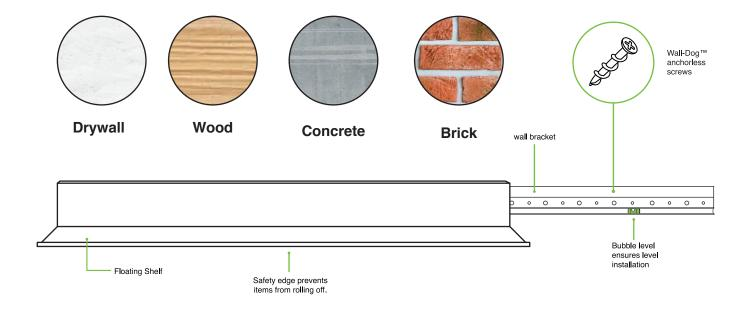
Driftwood



Pine

All Surface Technology™

HANGMAN'S Patented All Surface Technology™ utilizes our Wall-Dog™ anchorless screws allowing installation into drywall, wood, brick, or concrete. For brick and concrete, a 3/16" pilot hole is required.





Available Lengths

6"Holds 15 lbs.

12"

Holds 20 lbs.

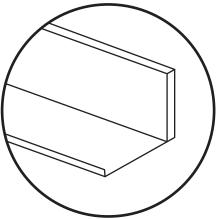
18"Holds 30 lbs.

24"Holds 40 lbs.

36"Holds 50 lbs.

48"Holds 60 lbs.

Edge Styles





Square Edge

Radius Edge

Works In



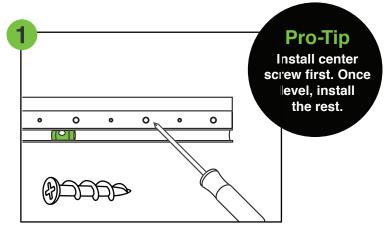






Brick

Installation

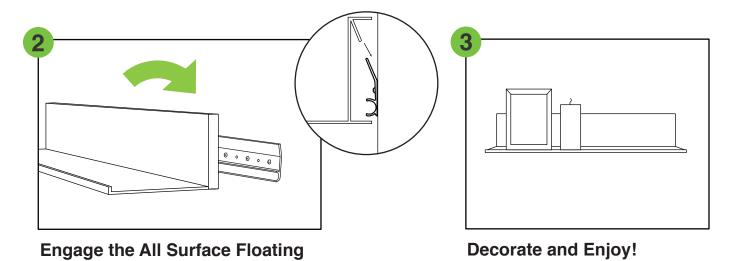


Using a Phillips head screwdriver, level and attach the wall bracket using anchorless Wall-Dog™ screws and provided bubble level.

Note: For concrete and brick, drill a 3/16" pilot hole.

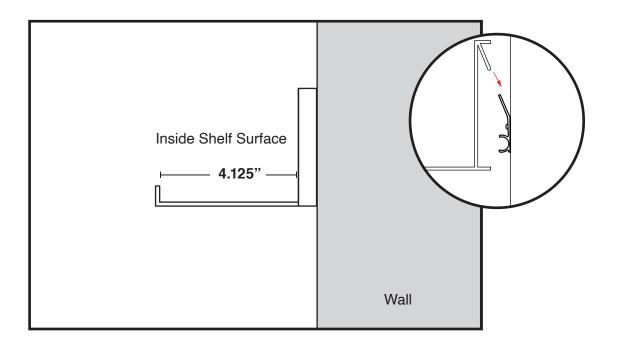
No pilot holes for drywall or wood.

Shelf with the wall bracket.



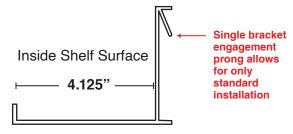
Standard All Surface Floating Shelf

This smaller shelf allows for only standard installation.



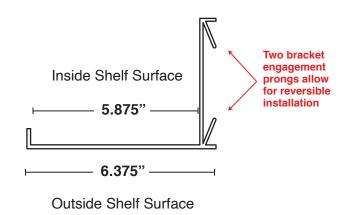
Standard No Stud Floating Shelf

- Smaller inside shelf surface
- Not Reversible



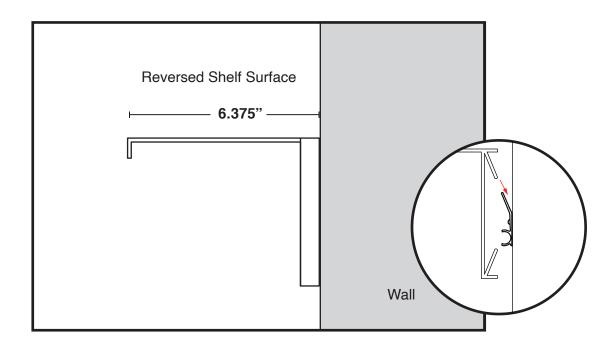
Reversible No Stud Floating Shelf

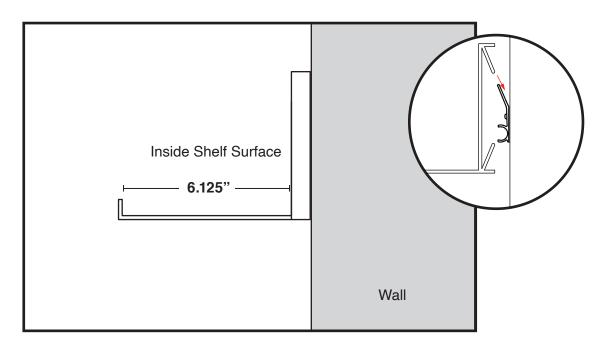
- Larger inside and outside shelf surface
- Reversible installation



Reversible All Surface Floating Shelf

This larger shelf allows for reversible installation. Simply flip over the shelf and hang it for a different look.





NO STUD PHOTO LEDGE

HANGMAN

The No Stud Photo Ledge™ will be your new favorite way to display framed art and photography. Utilizing HANGMAN'S patented No Stud Technology™, these low-profile floating shelves are perfect for small frames and decorative items.



Features











Made In The USA

Easy Installation

All You Need Is A Hammer

ı Need Heavy ammer Holding Power

Patented Design



Bubble Level Included



Use in Drywall, Plaster, or Paneling




Or Anchors

Will Not Sag Or Droop



Aircraft Grade
Aluminum

Available Finishes



Available Lengths

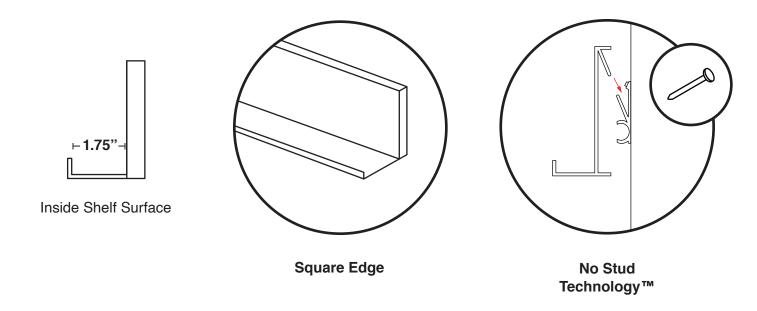
18"Holds 30 lbs.

24"Holds 40 lbs.

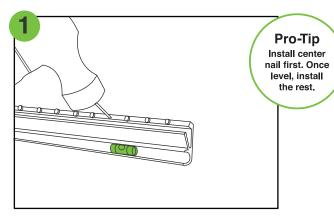
36"Holds 50 lbs.

5" 48"

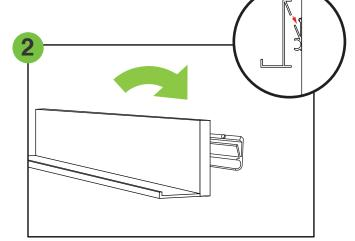
Holds 60 lbs.



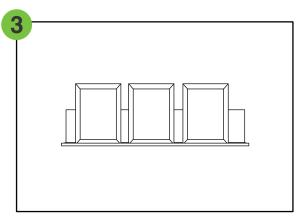
Installation



Slide level in track. Install center nail in wall bracket. Adjust until level, then install remaining nails.



Engage the No Stud Floating Shelf with the No Stud wall bracket.

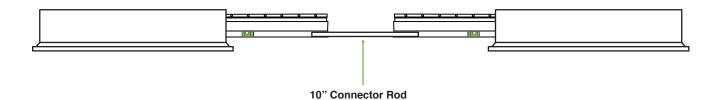


Decorate and Enjoy!

Multi Pack Systems

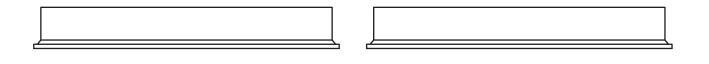
Install, Connect, Repeat.

10" connector rods allow you to link up multiple ledges. Simply remove one end cap, slide the connector rod into the bubble level tracks, and join two wall brackets to hang your ledges!



2 Pack

Includes all installation hardware plus
(2) 24" Photo Ledges and (1) 10" connector rod.



4 Pack

Includes all installation hardware plus (4) 24" Photo Ledges and (3) 10" connector rods.

